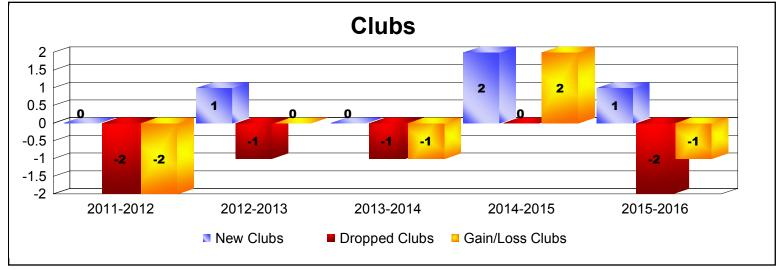
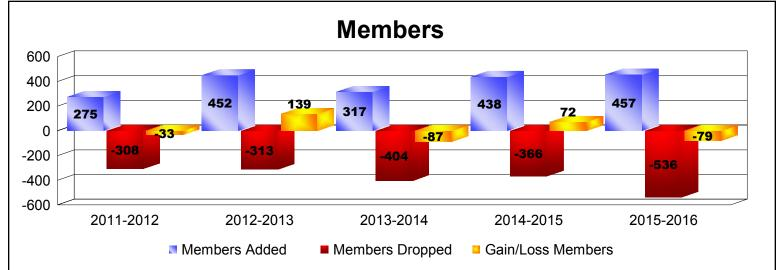
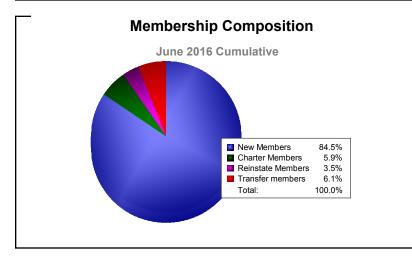
District 2 S3

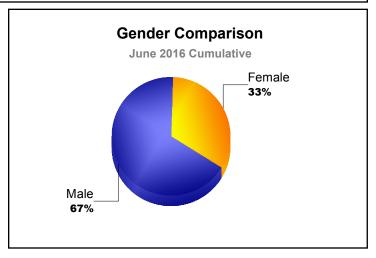
As of June 2016 Cumulative

Year	New Clubs	Dropped Clubs	Gain/ Loss Clubs	New Members	Charter Members	Reinstate Members	Transfer Members	Total Member Added	Total Members Dropped	Gain/ Loss Members
2011-2012	0	-2	-2	255	0	11	9	275	-308	-33
2012-2013	1	-1	0	316	94	25	17	452	-313	139
2013-2014	0	-1	-1	277	4	20	16	317	-404	-87
2014-2015	2	0	2	332	57	33	16	438	-366	72
2015-2016	1	-2	-1	386	27	16	28	457	-536	-79
Average	1	-1	0	313	36	21	17	388	-385	2









MBR0065 Page 1 of 1 9/15/2016 10:40:58AM